High School
GPA

2.2 or below
Transition Math

2.2 - 2.599
College-Level

1

2.6 or Higher College-Level

WITH

Corequisite

Mapping Your Math Course

Navigating your Math Course Placement

Step 1: Which one is higher? GPA, ACT, SAT, or another score?

Step 2: Do you have DMA credit or a degree (see reverse)?

Step 3: Match your highest score from step one and two to the corresponding math course(s).

Step 4: Register for your Math Course!

MAT003 MAT003 MAT003 Tier One Tier Two Tier Three **MAT 110 MAT 143** Math. Quantitative Measurement & Literacy Literacy **MAT 143** MAT 152 **Ouantitative** Statistical Literacy Methods I With MAT 043 MAT 152 **MAT 121** Statistical **Ouantitative** Methods I Literacy With MAT 052 With MAT 021 **MAT 171** Statistical

GED MATH since 2014 Key

144 or Lower Transition Math

145 - 164 College-Level WITH Corequisite

165 or Higher College-Level

HiSET MATH since 2014 Key

Take Placement Test

15 in all parts with 4 in writing College-Level

SAT MATH Key

See Step 1.

530 or **Higher** College-Level

ACT MATH Key

19 or Lower Transition Math

20 or 21 College-Level WITH Corequisite

22 or Higher College-Level

On The Back

Step 2

2

Step 3

3

Key

Methods I


With MAT 071

Transition

Corequisite

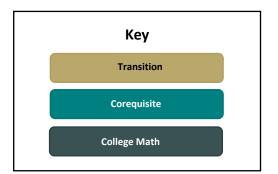
College Math

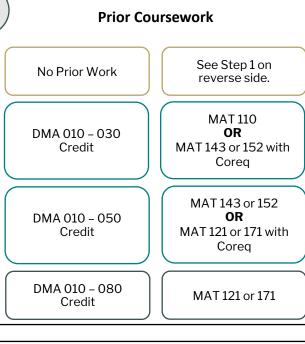
CENTRAL PIEDMONT

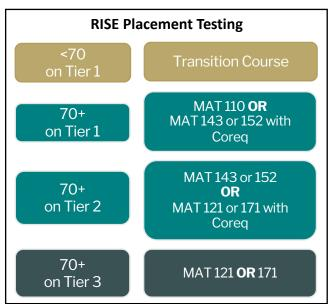


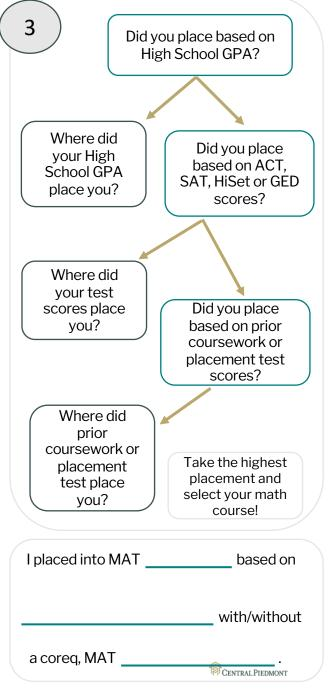
Mapping Your Math Course

Navigating your Math Course Placement









High School GPA 1

2.2 or below Transition English

2.2 – 2.599 College-Level WITH Corequisite

2.6 or Higher College-Level **Mapping Your English Course**

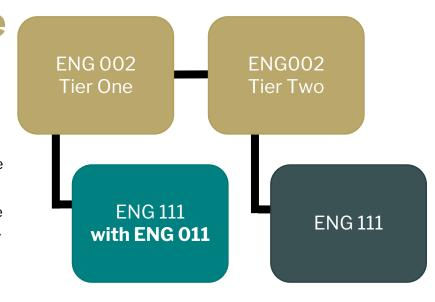
Navigating your English Course Placement

Step 1: Which one is higher? GPA, ACT, SAT, or another score?

Step 2: Do you have DRE credit or a degree (see reverse)?

Step 3: Match your highest score from step one and two to the corresponding English course(s).

Step 4: Register for your English Course!



GED ENGLISH since 2014 Key

144 or Lower Transition English

145 - 164 College-Level WITH Corequisite

165 or Higher College-Level

HiSET ENGLISH since 2014 Key

Take Placement Test

15 in all parts with 4 in writing College-Level

SAT ENGLISH Key

See Step 1.

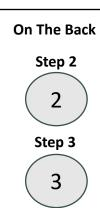
480 or Higher College-Level

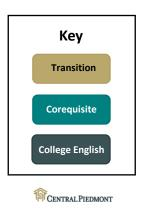
ACT ENGLISH Key

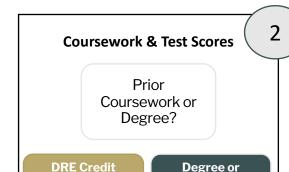
15 or Lower English or 19 or Lower Reading Transition English

16 - 17 English or 20 - 21 Reading College-Level WITH Corequisite

18+ English or 22+ ReadingCollege-Level







College English

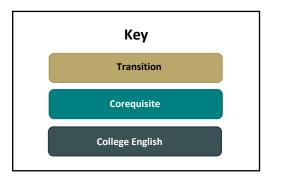
College-Level

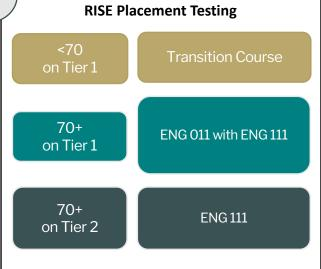
See Prior

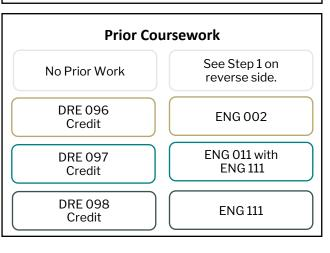
Coursework

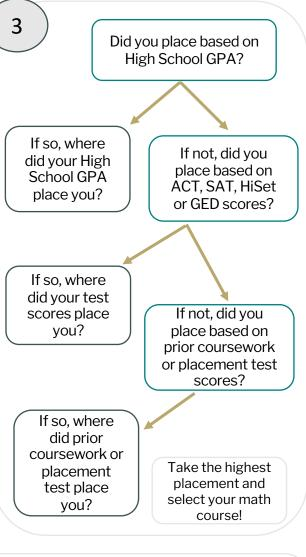
Mapping Your English Course

Navigating your English Course Placement



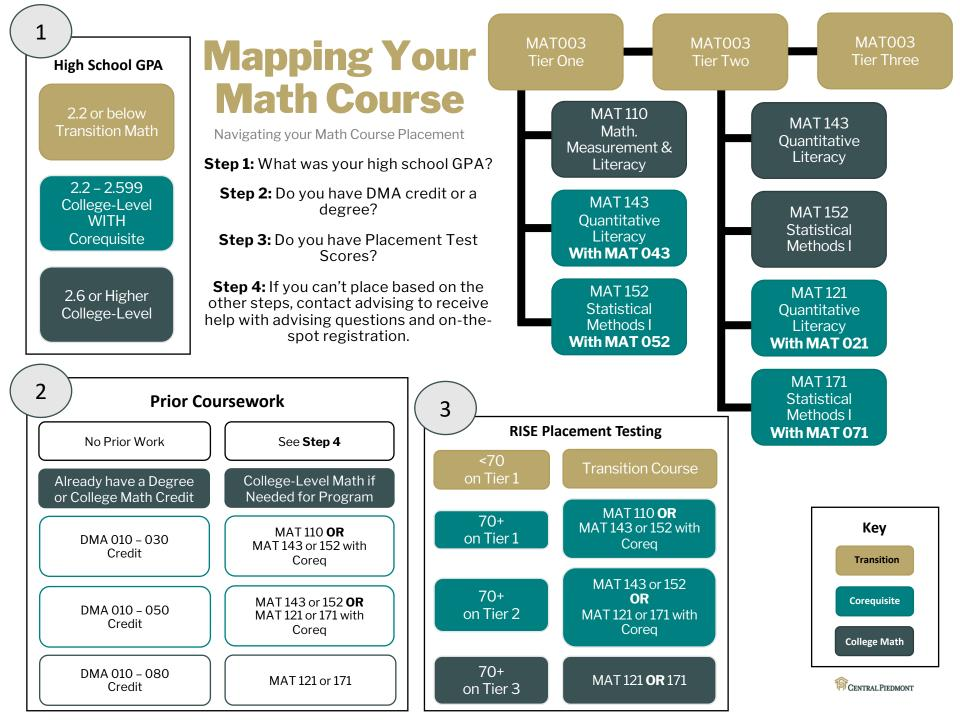






| I placed into ENG | based on | |
|-------------------|---------------------------|--|
| • | | |
| | with/without a coreg, ENG | |





High School GPA

2.2 or below
Transition
English

2.2 – 2.599 College-Level WITH Corequisite

2.6 or Higher College-Level

Mapping Your English Course

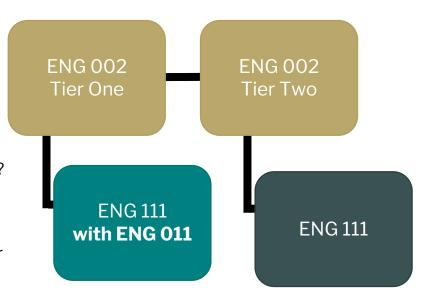
Navigating your English Course Placement

Step 1: What was your high school GPA?

Step 2: Do you have DRE credit or a degree?

Step 3: Do you have Placement Test Scores?

Step 4: If you can't place based on the other steps, contact advising to receive help with advising questions and on-the-spot registration.



Prior Coursework See Step 4 No Prior Work Already have a Degree College-Level Math if or College Math Credit Needed for Program **DRE 096 ENG 002** Credit **DRE 097** ENG 011 with Credit FNG 111 **DRF 098 ENG 111** Credit

